Trade Packages

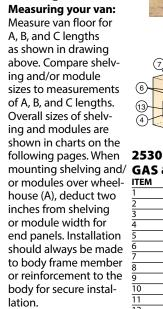
DESIGNED BY INDUSTRY PROFESSIONALS.

- Designed to help you be more organized and efficient
- Packages are available for several different trades including Locksmith and Electrician.
- Packages include shelving, drawers and cabinets to line both sides of your vehicle.
- Choose the package that best fits your needs or use the layouts as thought starters to design

your own interior.



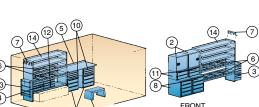




Assembly Fasteners: Packages, modules and shelving units include assembly fasteners.

Optional Installation

Fastener Kits are available for mounting interior packages to walls and floor of the walk-in van. Fiberglass 2533 reinforced plywood side wall fastener kits are available. Order one of the appropriate fastener kits for each walkin van package.

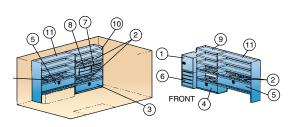


mounting shelving and/ GAS & ELECTRICAL STARTER PACKAGE

ΈΜ	MODEL	DESCRIPTION (QTY.)
	14	Stool (1)
	12	Adjustable Single Shelf Cabinet w/Lock (2)
	17A	6-Shelf Catalog File (1)
	36	18-Drawer Cluster (1)
	54	Workbench Top (1)
	DV14	Shelf Divider (12)
	TA1	4-Hook Bar (2)
	2	4-Drawer Unit(2)
	8	3-Drawer Unit (2)
)	9	4-Drawer Unit w/ Lock (2)
1	19	2-Drawer Unit w/ Lock (2)
2	39	Tilt Riser (1)
3	WRH5	5-Bar Spool Holder
4	HD-52WP	5-Shelf Unit

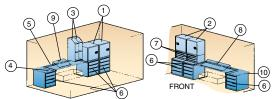
(FRP) or structural frame PLUMBING, HEATING, & A/C STARTER PACKAGE

ТЕМ	MODEL	DESCRIPTION (QTY.)
	DV14	Shelf Divider (16)
	MD506	Shelf and Drawer Module (1)
	VMA36	Vise Mount Assembly (1)
-	TA1	4-Hook Bar (1)
	DK552	Door Kit w/ Back Panel (2)
;	WTR230150	Welded Tank Rack (1)
	HD-52WP	5-Shelf Unit
8	HD-42WP	5-Shelf Unit



2528 **BUILDER STARTER PACKAGE**

	MODEL	DESCRIPTION (QTY.)
1	1	Adjustable Single Shelf Cabinet w/Lock
2	DV14	Shelf Divider (20)
3	DK544	Door Kit (1)
4	DK532A	Door Kit (1)
5	DK552	Door Kit w/ Back Panel (2)
6	2	4-Drawer Unit (1)
7	9	4-Drawer Unit w/ Lock (1)
8	19	2-Drawer Unit w/ Lock (1)
9	HD-42WP	5-Shelf Unit
10	HD-52WP	5-Shelf Unit



2532 LOCKSMITH STARTER PACKAGE

DESCRIPTION (QTY.) ITEM MODEL justable Single Shelf Cabinet w/Lock (2) Adjustable Single Shelf Cabinet w/Lock (2 -Shelf Literature Rack (FΔ18 Floor Angle (4) FR24 4" Floor Rail (4-Drawer Unit (6 4-Drawer Unit w/Lock KMR3 Key Machine Base KMR18 Key Machine Base N/A 3/4" x 20" x 76.5" Acx Plywood (2)







QUALITY

- Our products are durable and reliable. Warranty claims are less than 1% of sales.
- Our warranty covers our products for three years or 36,000 miles.

INNOVATIVE PRODUCTS WITH FEATURES THAT MATTER

- Drawers that stay closed while in transit.
- ADseries truly adjustable shelving platform.
- Drop Down and Grip Lock ladder racks that load and unload the safe and right way.
- Interior ladder storage.
- Plug and Play accessories.
- Anti-slam drawer latches, and much more!

COMMITMENT

- At Adrian Steel, we are committed to you beyond the upfit!
- A dedicated Customer Care Team at corporate headquarters.
- A network of highly qualified distributors to support you locally.
- Our commitment to provide the best cargo management solutions in North America.

EXPERIENCE

- Over One Million vans upfitted, and counting! It's a fact that an organized vehicle increases work flow efficiencies and reduces inventory damages.
- Recognized as a National Truck Equipment Association MVP.

SERVICE

- Adrian Steel Products can be purchased throughout North America at authorized Adrian Steel distributors.
- Adrian Steel Customer Service Representatives are available M-F, 8am 5pm EST at 1-800-677-2726.
- E-mail us at info@adriansteel.com with guestions, comments and feedback.
- Visit AdrianSteel.com for the most up-to-date product information, distributor locator, product catalogs, videos and more.

adriansteel.com

800-677-2726

Walk In MAY2020



WALK IN



Cargo Management Solutions for Commercial Vehicles





VERIFICATION PROGRAM



adriansteel.com

800-677-2726

906 James St. Adrian, MI 49221

906 James St. Adrian, MI 49221

WALK IN PRODUCT CATALOG

SHOW YOUR PROFESSIONALISM WITH **AN ORGANIZED VAN!**

Adrian Steel has the shelving and modules you need to get your stuff off the floor. Organize inventory on divided shelves and keep tools locked in drawers and cabinets. Customize the interior of your vehicle with the storage solutions you need.



The HD (heavy-duty) Series contains five adjustable shelves. Shelf gussets, end panel braces and full floor-rail provide extr

extra strer	igth.			
		OPEN SHELF	MODEL	OVERALL SIZE
MODEL	OVERALL SIZE	SPACE	JD42WP	42" 60" 18"
HD-52WP	52" 60" 14"	25.28 sq ft	JD52WP	52" 60" 18"
				48" 60" 24"

JD (Jumbo Deep) Series feature channel

60" 60" 24"

and square end panels.

reinforced shelf bottoms, 4" deep shelf lips,

OPEN SHELF

SPACE

30 sq ft

15.75 sa ft 19.50 sq ft 24 sq ft

OPTIONAL SHELF ACCESSORIES

DV14	Shelf Divider	
DK532	Door Kit w/ Back Panel	
DK542	Door Kit w/ Back Panel	
DK552	Door Kit w/ Back Panel	



MD702 Cabinet & MD701 Cabinet & Drawer Module has four locking cabinets, parts tray on top, and four medium drawers.

Drawer Module has parts tray on top, two locking cabinets, eight small and Measures 36" W, 58" H, 12"/18" D. eight large drawers.



ID60WP

asures 36" W, 60" H, 12"/18" D.



MD703 5-Shelf Storage Unit provides divided shelf storage along with 18 small parts drawers. Measures 42" W, 60" H, 14" D.



MD704 5-Shelf Unit features lockable wheelhouse cover, divided shelves, four small and two medium drawers. Measures 42"W, 60"H, 14"D.

MD706 5-Shelf Unit provides divided shelf storage along with 18 small parts drawers. Measures 52""W, 60" H, 14" D.



MD707 5-Shelf Unit features shelving in addition to lockable compartment. Measures 52" W, 60" H, 14" D.



MD705 Workbench Module has masonite covered worktop, stool, shallow and medium drawers. Measures 42" W, 32" H, 12"/18" D.

Modules come complete with installation instructions and fasteners. Some drilling is required. Installation should always be made to a body frame member or reinforcement to the body for secure attachment.



Drawer Units – Lock 'n Latch System 18"W x 12"H x 12"L steel cabinet with composite drawers. New drawer glides for better operation.

MODEL	DESC. & DRAWER SIZE (QTY.)	MODEL	D
19	2 Drawer Medium	8	3-
	16"W x 5"D x 11-1/2"L (2)	2	4-
919	3-Drawer Unit w/ Lock	25	D
9	4-Drawer Unit w/ Lock (4)	26	D
27	Drawer Divider Assembly		-



Shelf Cabinets can be used free

Lockers feature a 46" high storage space with removable shelves.

Lock

DESC. & CABINET SIZE

Adjustable 3-Shelf Cabinet w/

MODEL	DESC. & CABINET SIZE	
1	Adjustable Single Shelf Cabinet w/Lock	0
12	Adjustable Single Shelf Cabinet w/Lock	_
1A	Cabinet Shelf	
12A	Cabinet End Panel	-

CL1860 STORAGE LOCKER

TANK RACKS

Features two hinged doors with a two point locking system to secure stored items, three bolt in shelves and a bolt in steel back panel. Shown with optional parts tray. Measures 60"H x 18"D x 36"W.



Vertically carry 30-lb. and 50-lb. Refrigerant tanks. Racks feature 14-gauge tubular steel frames welded for strength with sloped cradles and nylon straps.



DESC. 8 -Drawer -Drawer Drawer Drawer



MODEL	DESC. & CABINET SIZE	
drawer u		
ina with	our lockable	
standing	g or are perfect for stack-	
Shelf Ca	Dinets can be used free	

MODEL CI 1446R





High-impact polymer construc-

tion with drawer retention stops.

Drawer Units – Locking Hinge & Hasp #2 measures 18"W x 24"H x 18"L #8 measures 18"W x 18"H x 12"L

& DRAWER SIZE (QTY.)	МС
er Unit (3)	DC
er Unit (4)	DC
Divider Assembly	DC
Divider Assembly	Interle
	or mu

ODEL DESC. & CABINET SIZE 3-Drawer Unit 6"W x 12"H x 12"D 12 3-Drawer Unit Interlocking feature allows up to 2 units stacked vertically or multiple units horizontally. 5lb. weight capacity per drawer.

Drawer Components

43 3-Shelf Literature Rack Overall size: 6" W, 34" H, 12" D.

CB5 5-Slot Literature Rack Overall size: 12" W, 24" H, 2-1/2" D.

CB7 7-Slot Literature Rack Overall size: 14-3/4" W, 28-7/8" H, 7"D.

NODEL	DESCRIPTION
WTR130250	(1) 30 lb & (2) 50 lb tanks
WTR330	(3) 30 lb tanks
VTR430	(4) 30 lb tanks



WTR130250



removable bars hold wire spools up to 6" in diameter. Reel Holder mounts to shelf ends for convenient access. Overall size: 12"W, 25"H, 4"D

WRH5 5-Bar Spool Holder Five





Store ladders inside your walk-in van with the Ladder Keeper. Keep ladders out of the elements and off the floor. Adjusts to fit all ladder types and lengths Gas spring compresses ladder for quiet and secure transportation. LK8 Includes all parts needed to carry up to an 8' ladder. To accommodate larger vehicles or ladders, you will require the LKX extension that provides 4' of additional track.

ADRIAN'S Floor Drawer IS THE FINEST FLOOR STORAGE UNIT YOU CAN BUY

- 14 Gauge steel outer cabinets are constructed with top channel cross support members for strength and rigidity.
- Drawers are constructed with double sidewalls to prevent bowing and to accommodate items up to 48" in length.
- The anti-slam latch stops drawers from completely closing without positive latch activation.
- Heavy-duty grab handle and push button lock allows for comfortable, one-handed drawer operation.
- Durable powder coat finish will provide years of rugged service.
- Easy glide drawers with full width recessed conveyor roller at front and hardened steel roller bearings at rear.
- Install at rear or side doors, and units can be stacked.
- Keeps expensive tools safe and secure.



Anti-Slam Latch

- HD Grab Handle
- Push Button Lock



Traction Kits are available to provide a positive friction surface for better footing. Traction Kits come with 4" wide strips. Additional Dividers are available and sold individually.

ALUMINUM LOCK BOX

- Stores valuable tools and paperwork.
- Gas shock safely opens and closes the large lid. The large lock will accommodate a padlock or hockey puck style lock (not included.)
- Designed to mount on the van floor facing out the side or rear doors.
- Aluminum construction with powder coat black paint.

LKB1 Lock Box 20"W, 14.5"H, 25"D










FLOOR DRAWER DEEP SERIES

MODEL	DESCRIPTION	CABINET SIZE	DRAWER SIZE	DIVIDER (QTY.)
SA-10	Single Compartment Floor Drawer	10″W x 12″H x 51-1/2″D	9-5/8"W x 8-1/2"H x 48-1/2"D	DV9(5)
SA-20	Single Compartment Floor Drawer	20″W x 12″H x 51-1/2″D	19-5/8"W x 8-1/2"H x 48-1/2"D	DV19(5)
SA-40	Triple Compartment Floor Drawer	40″W x 12″H x 51-1/2″D	9-5/8"W x 8-1/2"H x 48-1/2"D (2)	DV9(10)
			19-5/8"W x 8-1/2"H x 48-1/2"D	DV19(5)



FLOOR DRAWER SHALLOW SERIES Floor Drawer quality in a lower profile

MODEL	DESCRIPTION	CABINET SIZE	DRAWER SIZE	DIVIDER (QTY.)
SAJ-10	Single Compartment Floor Drawer	10"W x 8-1/2"H x 51-1/2"D	9-5/8"W x 5-1/4"H x 48-1/2"D	DVJ9(5)
SAJ-20	Single Compartment Floor Drawer	20"W x 8-1/2"H x 51-1/2"D	19-5/8"W x 5-1/4"H x 48-1/2"D	DVJ19(5)
SAJ-30	Double Compartment Floor Drawer	30"W x 8-1/2"H x 51-1/2"D	9-5/8″W x 5-1/4″H x 48-1/2″D 19-5/8″W x 5-1/4″H x 48-1/2″D	DVJ9(5
SAJ-40	Triple Compartment Floor Drawer	40"W x 8-1/2"H x 51-1/2"D	9-5/8"W x 5-1/4"H x 48-1/2"D (2)	DVJ9(10)



D ADRIAN STEEL